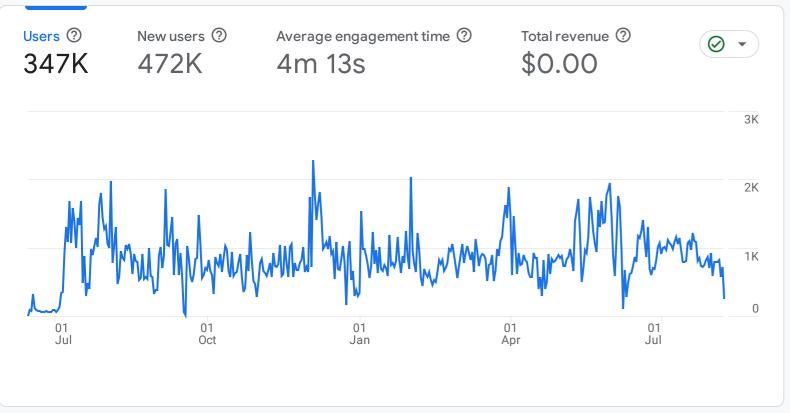
Analytics Analytics Pahadon ki goonj - GA4

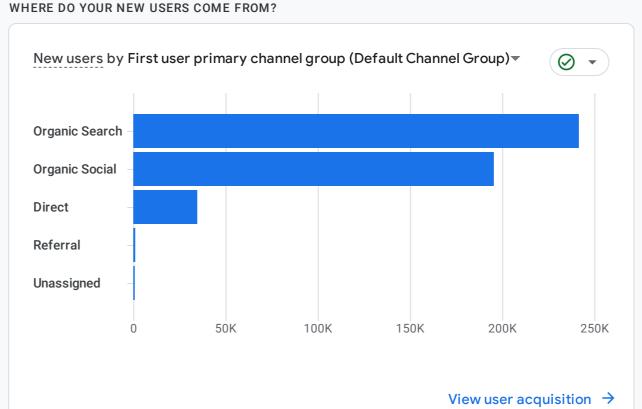
Add comparison +

View traffic acquisition \rightarrow

Reports snapshot

All Users

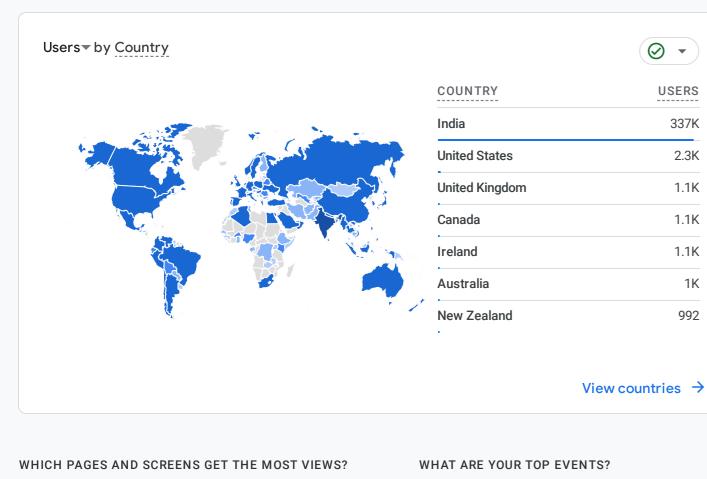




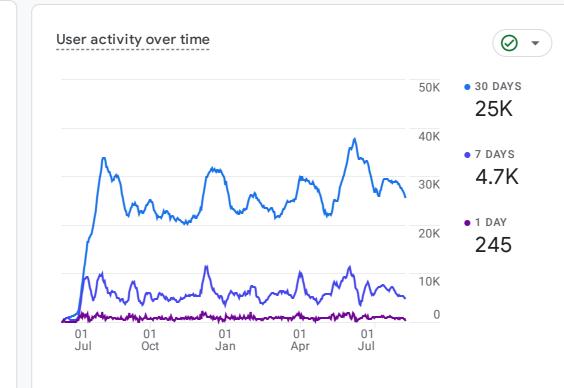
Sessions - by Session primary channel group	✓		
SESSION PRIMARY CHAN	SESSIONS		
Organic Search	178K		
Organic Social	149K		
Direct	72K		
Referral	840		
Unassigned	321		

WHAT ARE YOUR TOP CAMPAIGNS?

 \rightarrow



HOW ARE ACTIVE USERS TRENDING?



Ø 7

HOW WELL DO YOU RETAIN YOUR USERS?

	Week 0	Week 1	Week 2	Week 3	Week 4	Week 5
All Users	100.0%	0.1%	0.0%	0.0%	0.0%	0.0%
Jun 23 - Jun 29						
Jun 30 - Jul 6						
Jul 7 - Jul 13						
Jul 14 - Jul 20						
Jul 21 - Jul 27						
Jul 28 - Aug 3						

WHAT ARE YOUR TOP PERFORMING KEY EVENTS?



WHAT ARE YOUR TOP SELLING PRODUCTS?

-



Event count by Event name 🕢 👻

LTV by First user primary channel group (Default



Items purchased by

						First user primary channel group (Default 💌		Item name	
PAGE TITLE AND SCREEN	VIEWS	EVENT NAME	EVENT COUNT	EVENT NAME	KEY EVENTS			ITEM NAME	ITEMS PURCHA
Pahadon ki Goonj - News Por	9.7K	page_view	605K	No data a	available			No da	ta available
शिक्षा विद्या मँदिर गुरुकुल हरिद्वा	4.9K	session_start	516K						
गुड न्यूज - हृदय रोग विशेषज्ञ, प्रेम	3.2K	user_engagement	513K						
	2К	first_visit	472K			No data available			
- पुरोला में चोरी की स्कूटी के साथ ती	2К	scroll	796						
- कण कण में विष्णु बसें,जन जन में	1.9K	timing_complete	224						
- बड़कोट पुलिस ने चोरी के आरोपी	1.7K	click	134			\$0.00 \$0.20 \$0.40 \$0.60	\$0.80 \$1.00		
-									
View page	s and screens \rightarrow		View events \rightarrow			View user acquisi	tion cohorts \rightarrow	View eco	mmerce purchases \rightarrow

HOW DOES ACTIVITY ON YOUR PLATFORMS COMPARE?

